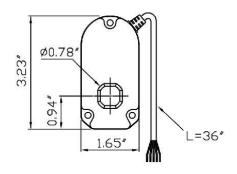
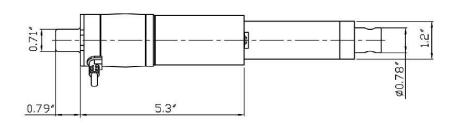
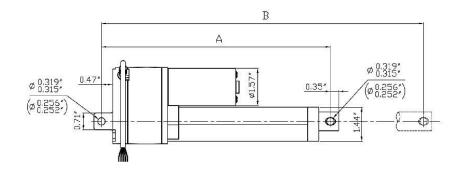
Gear Ratio	No Load speed(in/s)	Max. Load(Ibs)		
5:1	1.8"	34		
10:1	1.1"	56		
20:1	0.6"	112		
30:1	0.4" 167			
40:1	0.28"	555		
Motor Speed	6000rpm			
Input	12V / 24V(DC)			



Stroke	(Ohm/in)
2"	4.7K
4"	2.35K
6"	1.4K
8"	1.18K
10"	0.9K
12"	0.75K

WIRE COLOR	COMMENT
RED	MOTOR(+)
BLACK	MOTOR(-)
WHITE	GROUND
YELLOW	V INPUT
BLUE	RS INPUT





Stroke	2"	4"	6"	8″	10"	12″
Retracted Length (A±0.12")	7.7"	9.7″	11.7″	13.7″	15.7″	17.7"
Extended Length (B±0.12″)	9.6″	13.6″	17.6″	21.6*	25.6″	29,6"

PROPRIETARY AND CONFIDENTIAL

THE INFORMATION CONTAINED IN THIS DRAWING IS THE SOLE PROPERTY OF IOWA EXPORT-IMPORT. ANY REPRODUCTION IN PART OR AS A WHOLE WITHOUT THE WRITTEN PERMISSION OF IOWA EXPORT-IMPORT IS PROHIBITED.

		Global	Solutions	Units	Inches	Part Name	
512 Tuttle Street Des Moines, lowa 50309-4618		Tolerances		LD 3 with Potentiometer			
		Materials					
Revision	Date	Drawn By	Description	Finish			
Α	5/25/2010	KO	LD Series Actuator with Potentiometer	Scale	None	Part No.	
В				Revision	А	LACT2P - LACT12P	
С				Comments:		2.0.2. 2.01721	
D							

5 3 2